

Market Manual 14: Market Power Mitigation

Part 14.1: Market Power Mitigation Procedures

Issue **34**.0

July 14September 9, 2022

This *market manual* is provided for stakeholder engagement purposes. Please note that additional changes to this document may be incorporated as part of future engagement in MRP or other *IESO* activities prior to this *market manual* taking effect.

This procedure describes the activities to be undertaken by the *IESO* and *market participants* to complete the market power mitigation procedures required to participate in the *day-ahead market* and the *real-time market*.

Disclaimer

The posting of documents on this website is done for the convenience of *market* participants and other interested visitors to the *IESO* website. Please be advised that, while the *IESO* attempts to have all posted documents conform to the original, changes can result from the original, including changes resulting from the programs used to format the documents for posting on the website as well as from the programs used by the viewer to download and read the documents. The *IESO* makes no representation or warranty, express or implied, that the documents on this website are exact reproductions of the original documents listed. In addition, the documents and information posted on this website are subject to change. The *IESO* may revise, withdraw or make final these materials at any time at its sole discretion without further notice. It is solely your responsibility to ensure that you are using up to date documents and information.

This market manual may contain a summary of a particular market rule. Where a market rule is applicable, the obligation that shall be met is as stated in the market rules. To the extent of any discrepancy or inconsistency between the provisions of a particular market rule and the summary, the provision of the market rule shall govern. Furthermore, all references in the market manual to provisions of the market rules have been included for the convenience of the reader only, and any such reference shall not be construed as an exhaustive list of provisions of the market rules applicable to a given section of the market manual. The IESO makes no representation or warranty, express or implied about the accuracy or completeness of any such reference.

Document Change History

| Issue | Reason for Issue | Date |
|-------|---|----------------------|
| 1.0 | Draft for Stakeholder Review | August 12, 2021 |
| 2.0 | Updated after considering external stakeholder review | December 17, 2021 |
| 3.0 | Updated after considering external stakeholder review | July 14, 2022 |
| 4.0 | Updated to reflect Market Renewal Program procedures as part of the Interim Alignment Batch | September 9, 2022 |

Related Documents

| Document ID | Document Title |
|-------------|---|
| TBD | Market Manual 14.2: Reference Level and Reference Quantity Procedures |
| | |

Table of Contents

| Paı | rt | 14.1 | : Market Power Mitigation Proceduresi |
|-----|-----|--------|---|
| | Tal | ble of | Contentsi |
| | Lis | t of F | igures iii |
| | Lis | t of T | ablesiii |
| | Ма | rket N | Manual Conventionsiv |
| | 1. | Intro | ductionv |
| | | 1.1. | Purposev |
| | | 1.2. | Scopev |
| | | 1.3. | Roles and Responsibilitiesvi |
| | | 1.4. | Contact Informationvii |
| | 2. | | gnation of Constrained Areas8 |
| | | 2.1. | Potential Constrained Area Designations8 |
| | | 2.2. | Narrow Constrained Area Designation10 |
| | | 2.3. | Dynamic Constrained Area Designation |
| | 3. | Desig | gnation and Removal of Designation for Uncompetitive Intertie Zones. 15 |
| | | 3.1. | Conditions Restricting Competition in an Intertie Zone15 |
| | | 3.2. | Publication |
| | 4. | Dete | rmination of Global Market Power Reference Intertie Zones |
| | | 4.1. | Evaluating Designations of Global Market Power Reference Intertie Zones |
| | | | |
| | _ | | Publication |
| | 5. | | ost Mitigation for Physical Withholding |
| | | 5.1. | Physical Withholding Timeline |
| | | 5.2. | Using Reference Quantities |
| | | 5.3. | Determining Which Dispatchable Resources Meet the Conditions to Test for Physical Withholding |
| | | 5.4. | Conduct Test for Energy: Example |
| | | 5.5. | |
| | | 5.6. | Impact Test Simulation Methodology24 |
| | | 5.7. | Determining the Settlement Charges |
| | | 5.8. | Supporting Documentation for Alternative Reference Quantity Value |
| | | _ ^ | Requests |
| | | | Second Notice of Physical Withholding |
| | | | Settlement Charges |
| | | 5.11. | Reporting on Physical Withholding32 |

| 6. | Ex-P | ost Mitigation for Intertie Economic Withholding on an Uncompetitive | |
|-----|--------|--|----|
| | Ir | ntertie Zone | 33 |
| | 6.1. | Sample Intertie Economic Withholding Timeline | 33 |
| | 6.2. | Impact Test Simulation Methodology | 33 |
| | 6.3. | Determining the Intertie Economic Withholding Settlement Charge | 34 |
| | 6.4. | Supporting Documentation for Requests for Alternative Intertie Refer Level Value | |
| | 6.5. | Applying Settlement Charge | 39 |
| | 6.6. | Publication of Summary Data on Intertie Economic Withholding | 39 |
| Lis | t of A | cronyms | 40 |
| Re | feren | ^es | 41 |

List of Figures

| Figure 2-1: Sample NCA | 11 |
|--|----|
| Figure 5-1: Sample Physical Withholding Assessment Timeline | 19 |
| Figure 5-2: Scenario 1 with One Instance of Physical Withholding | 30 |
| Figure 5-3: Scenario 2 with Two Instances of Physical Withholding | 30 |
| Figure 5-4: Scenario 3 with One Instance of Physical Withholding | 31 |
| Figure 6-1: Timeline of Ex-Post Mitigation for Intertie Economic Withholding on Uncompetitive Intertie Zones | 33 |
| List of Tables | |
| Table 2-1: Designation of DCAs in DAM Based on the Accumulated Hours | 13 |
| Table 5-1: Resource Conduct Test (Energy) | 20 |
| Table 5-2: Market Control Entity Conduct Test (Energy) | 22 |
| Table 5-3: Adjusted Operating Reserve Offer | 23 |
| Table 5-4: Adjusted Operating Reserve Offer Example | 23 |
| Table 5-5: Example of Calculating Physical Withholding Mitigation Amount | 27 |
| Table 6-1: Example of Mitigation Amount Calculation | 34 |
| Table 6-2: Example of Make-Whole Payment Settlement Charge Calculation | 38 |

Market Manual Conventions

This *market manual* uses the following standard conventions:

- The word 'shall' denotes a mandatory requirement;
- References to market rule sections and sub-sections may be appreviated in accordance with the following representative format: 'MR Ch.1 ss.1.1-1.2' (i.e. market rules, Chapter 1, sections 1.1 to 1.2).
- References to *market manual* sections and sub-sections may be appreviated in accordance with the following representative format: 'MM 1.5 ss.1.1-1.2' (i.e. *market manual* 1.5, sections 1.1 to 1.2).
- Internal references to sections and sub-sections within this manual take the representative format: 'sections 1.1 1.2'
- Terms and acronyms used in this *market manual* in its appended documents that are italicized have the meanings ascribed thereto in **MR Ch.11**;
- All user interface labels and options that appear on the *IESO* gateway and tools are formatted with the bold font style;
- Double quotation marks are used to indicate titles of legislation, publications, forms and other documents; and
- Any procedure-specific convention(s) shall be identified within the relevant appended procedure document..

1. Introduction

This *market manual* describes the market power mitigation framework and the processes by which the *IESO* shall assess the exercise of global market power and local market power, and specifically the:

- designation of constrained areas;
- designation of uncompetitive intertie zones;
- determination of global market power reference intertie zones;
- ex-post mitigation for physical withholding; and
- ex-post mitigation of *intertie economic withholding* on an uncompetitive *intertie zone*.

The *IESO's* assessment and mitigation of the exercise of market power, including testing and any related step by the *IESO*, shall not constitute a review for compliance with any *market rule*, including **MR Ch. 1**, **s.10A** or **s.11**.

1.1. Purpose

This *market manual* provides more detailed descriptions of requirements for various activities than are specified in the *market rules*, and describes the activities performed by the *IESO* as they relate to market power mitigation processes. The procedures detailed in this manual must be read in conjunction with the *market rules* and describe how the *market rules* will be implemented. Where there is a discrepancy between a *market manual* and the *market rules*, the *market rules* shall prevail.

1.2. Scope

1.2.1. Reference Levels and Reference Quantities

This manual describes how *reference levels* and *reference quantities* are used in some of the *IESO's* ex-ante and ex-post market power mitigation processes. For a detailed description of the processes used to establish and calculate *reference levels* and *reference quantities*, refer to MM 14, Part 14.2: Reference Level and Reference Quantity Procedures.

1.2.2. Designation of Constrained Areas and Global Market Power Reference Intertie Zones

This manual describes the processes the *IESO* uses to designate *potential constrained* areas, narrow constrained areas, dynamic constrained areas and global market power reference intertie zones used in ex-ante market power mitigation. For the market rules that apply to the ex-ante market power mitigation processes, refer to MR Ch. 7, s. 22.14, Appendix 7.1A — Appendix 7.2A.

<u>Section 2</u> describes the designation of constrained areas, which affect when *offers* are tested for ex-ante mitigation and which conduct and impact thresholds are used in these tests.

<u>Section 4</u> describes the designation of *global market power reference interties*, which affect when *offers* are tested for ex-ante mitigation for global market power.

1.2.3. Ex-Post Mitigation

This manual describes processes the *IESO* uses to assess *physical withholding* and *intertie economic withholding*.

<u>Section 5</u> describes how ex-post mitigation for *physical withholding* is carried out by the *IESO* including conditions for testing, conduct and impact thresholds, opportunities for *market participant* input and potential outcomes of a finding of *physical withholding*.

<u>Section 6</u> describes how ex-post mitigation for *intertie economic withholding* is carried out by the *IESO*, including conditions for testing, conduct and impact thresholds, opportunities for *market participant* input and potential outcomes of a finding of *intertie economic withholding*.

<u>Section 3</u> describes the designation of uncompetitive *intertie zones*, which affect when *offers* or *bids* from *intertie* traders are tested for ex-post mitigation for *intertie economic withholding*.

1.2.4. Settlement Mitigation

This manual describes the conduct and impact thresholds used in make-whole payment mitigation. Refer to MM 5.5: Physical Market Settlement Statements for more details on make-whole payments that are subject to settlement mitigation.

1.3. Roles and Responsibilities

The following subsections describe how the responsibility for activities related to the market power mitigation process are shared between a *market participant* and the *IESO*.

1.3.1. IESO

The responsibilities of the *IESO* include the following activities:

- publish and update reports related to the designation of:
 - constrained areas;
 - o uncompetitive intertie zones; and
 - global market power reference intertie zones;
- provide notifications to *market participants* that are related to the assessment of:
 - o physical withholding; and
 - o intertie economic withholding on an uncompetitive intertie zone; and
- review and assess market participant submissions related to:
 - o physical withholding; and
 - o intertie economic withholding on an uncompetitive intertie zone.

1.3.2. Market Participants

The responsibilities of a *market participant* include one or more of the following activities:

- review published reports related to the designation of:
 - constrained areas;
 - o uncompetitive intertie zones; and
 - o global market power reference intertie zones; and
- review notifications related to, and provide information, if necessary, on the assessment of:
 - physical withholding; and
 - o *intertie economic withholding* on an uncompetitive *intertie zone*.

1.4. Contact Information

To contact the *IESO*, you can email IESO Customer Relations at customer.relations@ieso.ca or use telephone or mail. Telephone numbers and the mailing address can be found on the IESO Corporate Contact Information). The IESO Customer Relations staff will respond as soon as possible.

- End of Section -

2. Designation of Constrained Areas

The *IESO* identifies circumstances when competition may be restricted in localized areas and designates these areas as *potential constrained areas*. The *IESO* identifies *potential constrained area*s that are regularly impacted by binding transmission constraints. Depending on how frequently the transmission constraints bind in an area, a *potential constrained area* may be subsequently designated as one of the following:

- a narrow constrained area (NCA); or
- a dynamic constrained area (DCA).

2.1. Potential Constrained Area Designations

(MR Ch. 7, s. 22.10.1)

When identifying and revising *potential constrained area* designations, the *IESO* will consider relevant configuration changes to the *IESO-controlled grid*, which can include, but are not limited to:

- network model build updates, such as the addition or removal of a transmission facility or a resource;
- system configuration changes that can affect a potential constrained area, such as new or removed transmission facilities and changed operating security limits (OSLs);
- the need to add or remove a *dispatchable resource* to a *potential constrained* area;
- a long-term *outage* that could affect a *potential constrained area*, such as a transmission facility *outage* or a *generation facility outage*; and
- system element transmission line, *resource*, or OSL name changes that may impact corresponding element names used in *potential constrained area*s.

2.1.1. Input Data

The data that the *IESO* will consult when identifying and revising *potential constrained* area designations may include but not be limited to:

- the real-time *locational marginal price* (*LMP*) congestion component (based on five-minute intervals) for the previous 365 days;
- the sensitivity factors or generation shift factors (GSFs) of different *resources* on different transmission line constraints and OSLs;

- the Zone ID for each *resource*, which represents the zone the *resource* belongs to among the 10 zones in Ontario (e.g. Toronto, East, Northwest, etc.);
- the list of exisiting transmission *facilities*, OSLs and previously identified *potential constrained area*s;
- the real-time five-minute historical binding data including shadow prices for transmission facilities and OSLs, outages, and the GSFs for the previous 365 days; and
- the impact of actual or expected material configuration changes to the *IESO-controlled grid* in the next 365 days on the congestion component of *LMPs*, sensitivity factors or GSFs and OSLs.

2.1.2. Methodology

The process by which the *IESO* identifies and revises *potential constrained area* designations consists of two activities:

- 1. grouping *resources* whose *real-time market LMP* congestion components are closely correlated into a *potential constrained area*; and
- 2. identifying the transmission *facilities* and/or related OSLs for that *potential constrained area*, where the *resources* identified in the first activity can resolve import congestion on those constraints.

Inputs:

The *IESO* relies on various inputs in order to carry out activities 1 and 2 above. These inputs include but are not limited to the following:

- analysis of the historical and prospective resources' annual real-time congestion LMP component; specifically:
 - the frequency that real-time congestion components are greater than zero;
 and
 - o in areas with negative congestion components, the difference between realtime congestion components.
- temporal correlations between the real-time congestion LMP components; and
- other information that identifies relative electrical proximity of *resources*.

Activity 1: Grouping Resources into Potential Constrained Areas

The *IESO* may group the resources according to *potential constrained area* by:

- determining the electrical zone that each resource is located within;
- comparing annual average of the congestion LMPs;

- calculating the mean square error of the congestion LMP probability density functions;
- calculating the temporal correlation coefficient for all resources against other resources to identify occasions when congestion at one resource moves similarly to congestion at other resources;
- comparing sensitivity factors of *resources* on the same *transmission facilities* or OSLs to determine the electrical proximity of *resources* to other *resources* and the direction of their power injection.

The above analysis will be jointly considered to identify which *resources* should be grouped into each *potential constrained area*.

Activity 2: Identifying Transmission Facilities and OSLs for each Potential Constrained Area

The *IESO* will determine the transmission *facilities* and OSLs for each *potential constrained area* by first calculating the temporal correlation between the congestion LMP component and the real-time five-minute historical and prospective shadow prices for *transmission facilities* and OSLs.

This will identify a list of prospective transmission *facilities* and OSLs that may be added to a particular *potential constrained area*.

The *IESO* will then identify the sensitivity factors that apply for each *resource* in each group for each transmission *facility* and OSL.

Where the group of *resources* in a *potential constrained area* have a significantly high sensitivity factor against a particular transmission *facility* or OSL, that constraint will be added to the *potential constrained area*.

To supplement this analysis, the *IESO* may confirm the relationship between a particular OSL or transmission *facility* and a *resource* through historical analysis. This involves comparing the sensitivity factor of a resource against the transmission *facility* or OSL to the historical congestion component that occurred at a *resource*. Where this historical analysis shows that the transmission *facility* or OSL is not strongly related to the congestion component at a *resource*, that transmission *facility* or OSL will not be included in the *potential constrained area*.

2.2. Narrow Constrained Area Designation

Potential constrained areas are designated as NCAs by the IESO when they meet certain criteria.

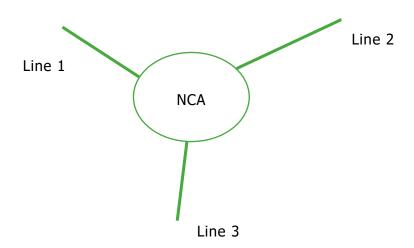
2.2.1. Applying Designation Criteria

(MR Ch. 7, s. 22.10.2)

A *potential constrained area* is considered import constrained if at least one transmission *facility* or OSL is binding in either the *day-ahead market (DAM)* or the *real-time market (RTM)*. A transmission *facility* or OSL is considered to be binding when the shadow price on the relevant constraint is non-zero.

When multiple transmission *facilities* or OSLs in a *potential constrained area* are binding in the same hour, a single hour will be counted toward the 4% condition for *narrow constrained area* designation (see Figure 2-1).

The *IESO* assesses whether a *potential constrained area* is import constrained in the *day-ahead market* on an hourly basis. For the *real-time market*, if the *potential constrained area* was import constrained for one interval within an hour, the entire hour will be considered to have been import constrained.



In this hypothetical *narrow constrained* area, Line 1 and Line 2 were binding at the same hour. This would be counted as 1 hour toward satisfying the requirement that 4% of the transmission facilities or OSL's were binding in the previous 365 days.

Figure 2-1: Sample NCA

2.2.2. Publication

(MR.: Ch. 7, s. 22.10.2.2, 22.10.2.3 and 22.10.2.4)

The *IESO*'s report on *NCA* designations will be published annually and include the following information:

- version number;
- publication date and the dates upon which the NCA designation or removal takes effect;

Ì

- the *dispatchable* and *non-dispatchable generation resources* and *dispatchable loads* within each *NCA*;
- a description of the geographical boundaries of each NCA and the transmission lines connected to it;
- a list of the transmission *facilities* and OSLs that make up each *NCA* including the number of binding hours for each transmission *facility*; and
- the congestion frequency data that the *IESO* used to determine such designation.

NCA designations in the *IESO*'s report on *NCA* designations will come into effect no sooner than thirty *business days* following the *publication* of the *IESO's* report on *NCA* designations.

The IESO may publish an updated NCA report on an ad-hoc basis to:

- remove a resource from an existing NCA, if that resource is no longer covered by MR Ch 7, s. 22.1.1; and
- update the name of for any system element (transmission facility, resource, or OSL) used in existing NCAs.

Transmission *facilities* and OSLs cannot be added or removed from an *NCA* during an ad-hoc update, nor can *NCA* designations be changed. Any changes made during an ad-hoc update will come into effect no later than two *business days* following their *publication*.

2.3. Dynamic Constrained Area Designation

Potential constrained areas are designated as DCAs by the IESO when they meet certain criteria.

2.3.1. Applying Designation Criteria

(MR Ch. 7, s. 22.10.3)

A *potential constrained area* is considered import constrained if at least one transmission *facility* or OSL is binding for a *dispatch hour*. A transmission facility or OSL is considered to be binding when the shadow price on the relevant constraint is non-zero.

The *IESO* will remove the designation of a *DCA* in the first hour after the next 120 hours, unless the *DCA* still meets the conditions required to be designated.

When multiple transmission *facilities* or OSLs in a *potential constrained area* are binding in the same hour, a single hour will be counted toward the 4% condition for NCA designation.

For the *real-time market*, if the *potential constrained area* was import constrained for one interval within an hour, the entire hour will be considered to have been import constrained.

For example, Table 2-1 displays the designation for a hypothetical *DCA* in the *day-ahead market* based on the accumulated hours for a period of 12 days. The table shows that the area was binding for five days in a row (Day-1 to Day-5), and in each day, the area was binding for four hours.

At 06:00 on Day-6, 20 hours were binding in the previous 120 hours (Day-1 to Day-5). As this is more than 15% of the number of previous 120 hours (i.e. 18 hours), the criterion for designating the *DCA* is satisfied.

The *DCA* was designated from Day-6 onward from Day-6 to Day-10 (i.e., for five days), regardless of the number of binding hours in those days because 120 hours must pass before the designation will be reassessed.

After the first 120 hours following a *DCA* designation, the status of the designation is reassessed every day on a rolling basis. For the *day-ahead market*, the status is assessed at 06:00 every day for the next *dispatch day*.

At 06:00 on Day-10, the status of the designation is determined for Day-11. At that time the number of binding hours is calculated for the preceding 120 hours, which in this case was 21 hours (higher than 18 hours). Therefore, the *DCA* designation is extended for Day-11 in the *day-ahead market*.

At 06:00 on Day-11, the status of the designation is determined for Day-12. At that time, the number of binding hours for the last 120 hours was only 14 hours (lower than 18 hours), so the *DCA designation* is removed for Day-12 in the *day-ahead market*.

Table 2-1: Designation of DCAs in DAM Based on the Accumulated Hours

| Day | Day -1 | Day -2 | Day -3 | Day -4 | Day -5 | Day -6 | Day -7 | Day -8 | Day -9 | Day -10 | Day -11 | Day -12 |
|--|-----------|-----------|-----------|-----------|-----------|-----------|-----------|-----------|-----------|------------|------------|------------|
| Number of Binding Hours | 4 | 4 | 4 | 4 | 4 | 7 | 0 | 4 | 5 | 5 | 0 | 7 |
| Accumulated Binding Hours (for the last 120 hours) | 0 | 4 | 8 | 12 | 16 | 20 | 23 | 19 | 19 | 20 | 21 | 14 |
| DCA Active | No | No | No | No | No | Yes | Yes | Yes | Yes | Yes | Yes | No |

Ì

2.3.2. Publication

(MR Ch. 7, s. 22.10.3.2)

The *IESO* publishes the DAM DCA Designation Report daily and the RTM DCA Designation Report hourly.

The designation of new *DCAs* in the RTM DCA Designation Report will take effect no sooner than four hours after *publication* of the report. Both the DAM DCA Designation Report and the RTM DCA Designation Report include the following information:

- version number;
- *publication* and effective dates; *publication* date and the date and time when the *DCA* designation or removal of designation takes effect;
- information that indicates whether the *DCA* designations in that report apply to the *day-ahead market*or the *real-time market*;
- information that indicates that a potential constrained area is designated as a DCA;
- information that indicates if a *potential constrained area* that was previously designated as a *DCA* has had that designation removed;
- the *dispatchable* and *non-dispatchable generation resources* and *dispatchable loads* within each *DCA*;
- a list of the transmission *facilities* and OSLs that make up the *DCA* including the number of binding hours for each transmission *facility*; and
- the congestion frequency data that the *IESO* used to determine such designation.

- End of Section -

3. Designation and Removal of Designation for Uncompetitive Intertie Zones

(MR Ch. 7, s. 22.12)

This section provides additional details with respect to the processes the *IESO* uses to designate and remove designations for uncompetitive *intertie zones* in accordance with **MR Ch. 7, s. 22.12**.

The process that the *IESO* uses to assess *intertie economic withholding* on an uncompetitive *intertie zone* is further detailed in <u>section 6</u> of this manual.

3.1. Conditions Restricting Competition in an Intertie Zone (MR Ch. 7, s. 22.12.1)

The conditions for designating an *intertie zone* as uncompetitive are provided in **MR Ch. 7, s. 22.12.1**.

The *IESO* considers the following conditions as restricting competition when determining whether effective competition in an *intertie zone* is or will be restricted as described in MR Ch. 7, s. 22.12.1.2:

- lack of a market for supply of imports or demand for exports with open access to transmission in the neighbouring *control area*;
- the existence of institutional or regulatory barriers to trading in the neighbouring control area;
- the existence of physical barriers to trading in the neighbouring control area, such as limited transmission controlled by one party or captive load at the intertie zone; and
- the existence of economic barriers to trading in the neighbouring *control area*, such as substantial transmission access fees.

If, following the *IESO's* assessment, an *intertie zone* that is designated as uncompetitive no longer meets the criteria that resulted in the designation, but the *IESO* reasonably expects that the criteria will be met following a transitory period, the designation will not be removed.

If the *IESO* designates an *intertie zone* as uncompetitive under **MR Ch. 7, s. 22.12.1.2** due to an expected future restriction to competition on that *intertie zone*, then the

effective date for the designation will be no sooner than the date when competition is expected to be restricted.

3.2. Publication

(MR Ch. 7, s. 22.12.4)

The *IESO publishes* the following information regarding a change to an *intertie zone*'s designation status:

- the relevant intertie zone;
- whether the *intertie zone* was designated as uncompetitive or had its designation removed;
- boundary entity resources associated with the designated intertie zone;
- the *publication* date of the change;
- the effective date of the change;
- the criteria the *IESO* used in its decision to designate the *intertie zone* as uncompetitive or to remove such designation, as the case may be.

- End of Section -

2.

4. Determination of Global Market Power Reference Intertie Zones

(MR Ch. 7, s. 22.11)

This section provides additional details with respect to processes the *IESO* uses to designate *global market power reference intertie zones*.

4.1. Evaluating Designations of Global Market Power Reference Intertie Zones

(MR Ch. 7, s. 22.11.1)

The criteria with respect to which the *IESO* may designate an *intertie zone* as a *global market power reference intertie zone* are set out in **MR Ch. 7, s. 22.11.1**.

The *IESO* considers *intertie zones* that have at least 500 MW of total transfer capacity absent de-rates, *outages* or effects of ambient conditions, to be of sufficient size relative to the *IESO-administered markets* to be able to provide effective competitive discipline.

The *IESO* may modify and evaluate the designation of *global market power reference intertie zones* when:

- a new intertie zone is added;
- there is a material change in the amount of electricity trade that an existing intertie zone can accommodate; or
- there is a material change in market structure or regulation in a neighbouring control area.

4.2. Publication

(MR Ch. 7, s. 22.11.3)

The *IESO publishes* the following information regarding a change to a *global market* power reference intertie zone designation status:

- the relevant global market power reference intertie zone;
- the criteria that resulted in a change to a designation;
- the *publication* date of the change; and
- the effective date of the change.

1. +

Designations remain in effect until a new designation takes effect.

- End of Section -

5. Ex-Post Mitigation for Physical Withholding

(MR Ch. 7, s. 22.15)

The *IESO* tests *market participants offering energy* or *operating reserve* for a *dispatchable generation resource* or *dispatchable load resource* in the *day-ahead market* and the *real-time market* for *physical withholding* using a conduct test and an impact test. If a *market participant* fails these tests, the *IESO* may apply a *settlement* charge for that *instance of physical withholding*.

5.1. Physical Withholding Timeline

Figure 5-1 illustrates the timeline associated with *physical withholding* assessment activities described above.

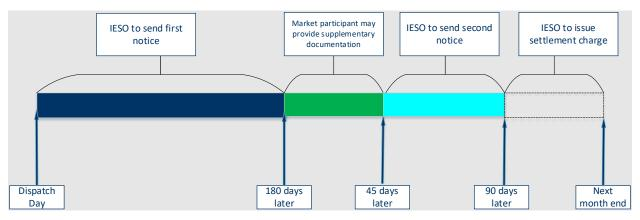


Figure 5-1: Sample Physical Withholding Assessment Timeline

The *IESO* will only issue one first notice per *dispatch day* to a *resource*. If the *IESO* discontinues an assessment after sending a first notice to the *market participant*, the *IESO* will notify the *market participant* of the discontinuation.

5.2. Using Reference Quantities

The day-ahead *reference quantity* is used to assess *physical withholding* in the *day-ahead market*.

The real-time *reference quantity* is used to assess *physical withholding* in the *real-time market*.¹

.

¹ For more information on how *reference quantities* are determined, refer to MM 14.2: Reference Level and Reference Quantity Procedures.

5.3. Determining Which Dispatchable Resources Meet the Conditions to Test for Physical Withholding

(MR Ch. 7, ss. 22.15.4 and 22.15.11)

The *IESO* considers the conditions in the final run of the *day-ahead market* and the hour-ahead pre-dispatch run of the *pre-dispatch calculation engine* when determining which *dispatchable resources* meet the conditions for testing for *physical withholding* of *energy* (MR Ch. 7, s. 22.15.4) or *operating reserve* (MR Ch. 7, s. 22.15.11).

In addition, to assess *physical withholding* that can impact a commitment decision for a *GOG-eligible resource*, the *IESO* considers the conditions in the pre-dispatch run that was the last opportunity to operationally commit that *GOG-eligible resource* for a given *dispatch hour*. In these cases, a *GOG-eligible resource* must meet conditions for a given *dispatch hour* in both of these pre-dispatch runs.

5.4. Conduct Test for Energy: Example

(MR Ch. 7, ss. 22.15.5, 22.15.6, and 22.15.7)

The following examples illustrate the conduct test for a set of hypothetical *resources* that share a *market control entity for physical withholding*:

Table 5-1 represents the hypothetical *resources* assessed in accordance with the '*resource* conduct test', related to **MR Ch. 7**, **s. 22.15.5.1.1** and **22.15.5.2.1**.

Table 5-2 represents the same hypothetical *resources* assessed in accordance with the 'market control entity conduct test', related to **MR Ch. 7, s. 22.15.5.1.2** and **22.15.5.2.2**.

Note that the same *resources* may be assessed with respect to both the *resource* conduct test and the *market control entity* conduct test.

| Resource Name | Constrained Area Condition | Eligible to be Tested for Resource Conduct Test? | Resource's Offered Energy Quantity | Resource's Reference Quantity | Resource Conduct Test Outcome |
|------------------|----------------------------------|---|---|-------------------------------------|--|
| GENERATOR A | ВСА | Yes | 999 MW | 1000 MW | Pass |
| GENERATOR B | None | No | N/A | N/A | N/A |

Table 5-1: Resource Conduct Test (Energy)

| Resource Name | Constrained Area Condition | Eligible to be Tested for Resource Conduct Test? | Resource's Offered Energy Quantity | Resource's Reference Quantity | Resource Conduct Test Outcome |
|------------------|----------------------------------|---|---|-------------------------------------|--|
| GENERATOR C | NCA | Yes | 0 MW | 100 MW | Fail |
| GENERATOR D | NCA | Yes | 198 MW | 200 MW | Pass |
| GENERATOR E | DCA | Yes | 198 MW | 200 MW | Pass |
| GENERATOR F | DCA | Yes | 198 MW | 200 MW | Pass |
| GENERATOR G | DCA | Yes | 198 MW | 200 MW | Pass |
| GENERATOR H | DCA | Yes | 0 MW | 1000 MW | Fail |
| GENERATOR I | DCA | Yes | 198 MW | 200 MW | Pass |
| GENERATOR J | DCA | Yes | 198 MW | 200 MW | Pass |

All of the *dispatchable resources* listed above (Generators A through J) are registered under the same *market control entity for physical withholding*.

GENERATOR B is not eligible to be tested for *physical withholding* as it has not met any constrained area condition.

GENERATOR C and GENERATOR H failed the *resource* conduct test and therefore will be tested under the impact test regardless of the outcome of the *market control entity* conduct test.

GENERATOR A and GENERATOR D have passed the *resource* conduct test with respect to the constrained area conditions that they have met but are still subject to be tested under the *market control entity* conduct test.

Seven *dispatchable resources* passed the *resource* conduct test and are, therefore, subject to be tested under the *market control entity* test. Of these seven, five (E, F, G,

I and J) are tested under the *market control entity* test for DCA, one is tested under the *market control entity* test for BCA and one is tested under the *market control entity* test for NCA.

Table 5-2: Market Control Entity Conduct Test (Energy)

| Resource Name | Constrained Area Condition | Eligible to be Tested for MCE Conduct Test? | Resources' Aggregate Offered Energy Quantity | Resources' Aggregate Reference Quantity | MCE Conduct Test Outcome |
|---|----------------------------------|---|--|---|-----------------------------------|
| GENERATOR E, GENERATOR F, GENERATOR G, GENERATOR I, GENERATOR J | DCA | Yes | 990 MW | 1000 MW | Fail |
| GENERATOR A | BCA | Yes | 999 | 1000 | Pass |
| GENERATOR D | NCA | Yes | 198 | 200 | Pass |

Each of the five *resources* (E, F, G, I and J) have failed the *market control entity* conduct test for the DCA constrained area condition. This is because these *resources'* aggregated *energy offer* quantities were less than the applicable conduct threshold.

Resource A passes the market control entity conduct test for the BCA constrained area condition as resource (A)'s energy offer quantity was equal to or greater than the applicable conduct threshold.

Similarly, *resource* D passes the *market control entity* conduct test for the NCA constrained area condition as *resource* (D)'s *energy offer* quantity was equal to or greater than the applicable conduct threshold.

5.5. Conduct Test for Operating Reserve: Example (MR Ch. 7, s. 22.15.13)

Table 5-3 shows how the conduct test for *operating reserve* treat *offers* of different classes of *operating reserve*.

Note that the *resource* conduct test for *offers* for *operating reserve* is applied for each class of *operating reserve*. With respect to the classes of *operating reserve*:

- 10S *operating reserve* is counted as 10S, 10N and 30R for the purposes of the conduct test;
- 10N *operating reserve* is counted as 10N and 30R *operating reserve* for the purposes of the conduct test; and
- 30R *operating reserve* is counted as only 30R for the purposes of the conduct test.

Table 5-3: Adjusted Operating Reserve Offer

| Reserve Class | Adjusted Operating Reserve Offer for Physical Withholding Conduct Test |
|-----------------------------------|---|
| 10-minute synchronized (10S) | = 10S OR Offer |
| 10-minute non-synchronized (10NS) | • For NQS Resources = MIN (10S OR Offer + 10NS OR Offer, Maximum Generator Resource Active Power Capability - Min Loading Point) |
| | For QS Resources = MIN (10S OR Offer + 10NS OR Offer, Maximum Generator Resource Active Power Capability) |
| | For Dispatchable Load Resources = MIN (10S OR Offer + 10NS OR Offer, Maximum Registered Dispatchable Load Active Power) |
| 30-minute synchronized (30R) | • For NQS Resources = MIN (10S OR Offer + 10NS OR Offer + 30R OR Offer, Maximum Generator Resource Active Power Capability - Min Loading Point) |
| | • For QS Resources = MIN (10S OR Offer + 10NS OR Offer + 30R OR Offer, Maximum Generator Resource Active Power Capability) |
| | • For Dispatchable Load Resources = MIN (10S OR Offer + 10NS OR Offer + 30R OR Offer, Maximum Registered Dispatchable Load Active Power) |

Table 5-4 illustrates an example of *offers* of *operating reserve* and how these *offers* would be reflected as inputs to the conduct test for *physical withholding* for *operating reserve*::

Table 5-4: Adjusted Operating Reserve Offer Example

| Market Participant Operating Reserve Offers | Adjusted Operating Reserve Offer for Physical Withholding Conduct Test |
|---|---|
| 40 MW of 10S | = 10S OR Offer = 40 MW |

| Market Participant Operating Reserve Offers | Adjusted Operating Reserve Offer for Physical Withholding Conduct Test |
|---|---|
| 50 MW of 10NS | = 10S OR Offer + 10NS OR Offer |
| | = 40 MW + 50 MW |
| | = 90 MW |
| 60 MW of 30R | = 10S OR Offer + 10NS OR Offer + 30R OR Offer |
| | = 40 MW + 50 MW + 60 MW |
| | = 150 MW |

5.6. Impact Test Simulation Methodology

(MR Ch. 7, s. 22.15.8-22.15.10 and s. 22.15.16-22.15.18)

5.6.1. Resource Grouping

(MR: Ch. 7, ss. 22.15.10 and 22.15.18)

The specific *resource offers* that will be modified in a particular simulation for a *dispatch day* will be determined based on the constrained area conditions met by each relevant *resource* and which of those *resources* share a *market control entity for physical withholding*.

Because a *resource* can appear in more than one *narrow constrained area*, *dynamic constrained area* or local *operating reserve* area, it could have its *offers* modified in more than one simulation for *physical withholding*. The *IESO* will issue a first notice of *physical withholding* based on the simulation that produces the lowest *simulated reference quantity locational marginal price*.

No Grouping

A *resource* will be placed in the "no grouping" category if it fails a conduct test for *physical withholding* for a *dispatch hour* in a particular *dispatch day* and does not share a *market control entity for physical withholding* with another *resource* that fails a conduct test for *physical withholding* for a *dispatch hour* in the same *dispatch day*.

The *IESO* will determine the *simulated reference quantity locational marginal prices* for each *resource* in the "no grouping" category by modifying *offers* for each of these resources in isolation (no other *resource offers* will be modified in that simulation).

Grouping

1.

Ì

Resources that met one or more of the conditions in MR: Ch. 7, s. 22.15.4.5, 22.15.4.6, or 22.15.11.3, failed a conduct test for *physical withholding* for a dispatch hour in a dispatch day and share a market control entity for physical withholding will be grouped according to the condition that they met to determine simulated reference quantity locational market prices and simulated as-offered locational market prices.

Resources that met one or more of the conditions in MR: Ch. 7, s. 22.15.4.3, 22.15.4.4, or 22.15.11.4, failed a conduct test for physical withholding for a dispatch hour in a dispatch day and share a market control entity for physical withholding will be grouped according to the particular narrow constrained area, dynamic constrained area or operating reserve area they belong to in order to determine simulated reference quantity locational market prices and simulated asoffered locational market prices.

5.6.2. Inputs for Simulated Reference Quantity Locational Marginal Price

(MR: Ch. 7, ss. 22.15.10 and 22.15.18)

For resources that do not submit offers:

If a *market participant* does not submit an *energy offer* or *offer* for *operating reserve* for a *resource*, the *IESO* shall calculate the *simulated reference quantity energy locational marginal price* and the *simulated reference quantity operating reserve locational marginal price* using the *resource's reference level values* up to the relevant *reference quantity value*.

For resources that submit offers:

If a *market participant* submits an *energy offer* or *offer* for *operating reserve* with a maximum quantity lower than the *resource's energy* or *operating reserve reference quantity*, the *IESO* determines the *simulated reference quantity energy locational marginal price* and the *simulated reference quantity operating reserve locational marginal price* by creating a combined *offer-reference level* curve.

This combined *offer-reference level* curve will be identical to the submitted *offer* up to the maximum quantity of the submitted *offer*. For the MWs of the combined *offer-reference level* curve between the maximum quantity in the submitted *offer* and the maximum quantity in the *reference quantity value*, the prices and quantities in the combined *offer-reference level* curve will match the *reference level values* as long as these laminations will not result in the combined *offer-reference level* curve violating price monotonicity.

If following this approach result in combined *offer-reference level* curve laminations that violate price monotonicity, then the *offer* prices for the laminations in the

Ì

5.7. Determining the Settlement Charges

(MR Ch. 7, s. 22.15.27)

The *IESO* determines a *settlement* charge for *energy* and *operating reserve* for each hour where the impact test was failed. The *settlement* charges are comprised of a mitigation amount (based on *LMPs* and quantities withheld) and a persistence multiplier (based on the previous findings of *physical withholding* per each *market control entity for physical withholding*).

If a *resource* fails the conduct test and impact test for a *dispatch hour* in both the *day-ahead market* and the *real-time market*, the *IESO* determines the *day-ahead market* base *settlement* charge and the *real-time market* base *settlement* charge for that *dispatch hour* and applies the higher of these two base *settlement* charges.

The equations in the following subsections are used to calculate the mitigation amount related to an *instance of physical withholding*:

For Energy:

Physical Withholding Mitigation Amount (Energy)

$$= \sum_{i=1}^{H} Max(Hourly\ DAM\ Physical\ Withholding\ Charge\ ,$$

$$Hourly\ RTM\ Physical\ Withholding\ Charge)$$

Where:

• 'H' is the set of *dispatch hours* in a *dispatch day* in which an *offer* that failed the impact test was submitted

For Operating Reserve:

Physical Withholding Mitigation Amount (Operating Reserve)

$$= \sum_{i=1}^{H} Max(Hourly\ DAM\ Physical\ Withholding\ Charge\ ,$$

$$Hourly\ RTM\ Physical\ Withholding\ Charge)$$

Where:

• 'H' is the set of *dispatch hours* in a *dispatch day* in which an *offer* that failed the impact test was submitted.

The following table illustrates an example for calculating the daily Physical Withholding Mitigation Amount (Energy) for both the *real-time market* and *day-ahead market* timeframes.

Table 5-5: Example of Calculating Physical Withholding Mitigation Amount

| Dispatch Hour | DAM Energy Settlement Charge | RT Energy Settlement Charge | Final Settlement Charge |
|------------------|---------------------------------------|-----------------------------------|-------------------------------|
| 1 | \$100 | \$0 | \$100 |
| 2 | \$100 | \$50 | \$100 |
| 3 | \$100 | \$500 | \$500 |
| 24 | \$0 | \$0 | \$0 |

The Physical Withholding Mitigation Amount (Energy) totalled \$700 for that *dispatch day*. *Dispatch hours* 4 to 24 resulted in no Physical Withholding Mitigation Amount (Energy).

5.7.1. Hourly DAM Physical Withholding Charge

The *day-ahead market* base *settlement* charge is calculated using the MWh quantity of *energy* or *operating reserve* for each hour in the *day-ahead market* that failed the impact test for *physical withholding* for a *dispatch day* multiplied by 1.5 and the relevant *day-ahead market LMP*.

The day-ahead market LMP used is the resource's energy or operating reserve day-ahead market LMP for each hour. The quantity that failed the impact test in each hour will be multiplied by the corresponding hourly LMP to yield the settlement charge for the hour.

The hourly *day-ahead market* base *settlement* charges for *energy* and *operating reserve* are determined using the following formulas:

Hourly DAM Physical Withholding Charge (Energy)
=
$$1.5 \times (MWhs Failed_h) \times (DAM_LMP_h)$$

Where:

- 'h' is the *dispatch hour* that failed the impact test in the *dispatch day*.
- 'MWhs Failed' is the energy reference quantity value for the day-ahead market less the energy offer for the relevant dispatch hour.

For Operating Reserve:

Hourly DAM Physical Withholding Charge (Operating Reserve)

=
$$1.5 \times \frac{\text{(MWhs Failed}_{r,h})}{\text{(MWs Failed}_{r,h})} \times \text{(DAM_PROR}_{r,h})$$

Where:

- 'r' is the set of each class 'r' of operating reserve.
- 'h' is the dispatch hour that failed the impact test in the dispatch day.
- 'MWhsMWs Failed' is the *operating reserve reference quantity value* for the *day-ahead market* less the *operating reserve offer* for the relevant *dispatch hour*.

5.7.2. Hourly RTM Physical Withholding Charge

The *real-time market* base *settlement* charge is calculated using the MWh quantity of *energy* or *operating reserve* for each *dispatch interval* that failed the impact test for *physical withholding* for a *dispatch day* multiplied by 1.5 and the relevant *real-time market LMP*.

The *real-time market LMPs* used are the *resource's energy* or *operating reserve real-time market LMP* for each *dispatch interval*. The quantity that failed the impact tests in each *dispatch interval* will be multiplied by the corresponding real-time *LMP* to yield a *settlement* charge for the *dispatch interval*.

The hourly *real-time market* base *settlement* charges for *energy* and *operating reserve* are determined using the following formulas.

For Energy:

Hourly RTM Physical Withholding Charge (Energy)

=
$$1.5 \times \sum_{H}^{T} (MWhs Failed_{h}^{t}) \times (RT_LMP_{h}^{t})$$

1.

Where:

Ì

- 'T' is the set of all the *dispatch intervals* 'T' in the *dispatch hour* 'H' that failed the conduct and impact test.
- 'MWhs Failed' is the *energy reference quantity value* for the *real-time market* less the *energy offer* for the relevant *dispatch hour*.

For Operating Reserve:

Hourly RTM Withholding Charge (Operating Reserve)

```
= 1.5 \times \frac{\sum_{H.R}^{T} (MWhs Failed_{h.r}^{t}) \times (RT\_LMP_{h.r}^{t})}{\sum_{H.R}^{T} (MWs Failed_{h.r}^{t}) \times (RT\_LMP_{h.r}^{t})}
```

Where:

- 'T' is the set of all the *dispatch intervals* 'T' in the *dispatch hour* 'H' that failed the conduct and impact test.
- 'R' is the set of each class 'R' of *operating reserve*.
- 'MWhsMWs Failed' is the *operating reserve reference quantity value* for the <u>real-time market</u> less the *operating reserve offer* for the relevant <u>dispatch hour</u>.

5.7.3. Persistence Multipliers

The Hourly DAM Physical Withholding Charge or the Hourly RTM Physical Withholding Charge is multiplied by a persistence multiplier to determine the applicable *settlement* charge.

The persistence multiplier is determined based on repeat failures of the impact test for *physical withholding* by a *market control entity for physical withholding*.

A persistence multiplier is used when determining a *settlement* charge in a first and second notice of *physical withholding*. The persistence multiplier starts at a value of 1 and increases by 1 for each additional second notice issued to any *resources* that share a *market control entity for physical withholding* in the 18-month period prior to the *instance of physical withholding* being assessed. The maximum value for the persistence multiplier is 3. Calculation of the persistence multiplier excludes instances when a *settlement* charge resulting from an *instance of physical withholding* is reversed as a result of a *notice of disagreement*.

The following examples outline several scenarios.

Scenario 1: One Instance

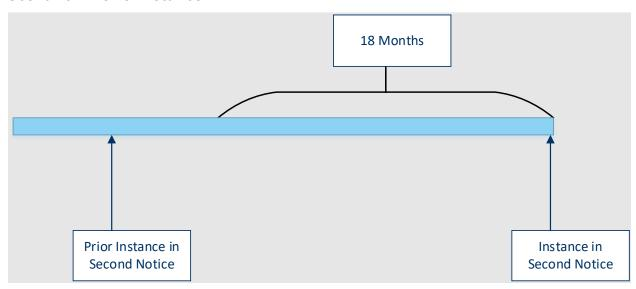


Figure 5-2: Scenario 1 with One Instance of Physical Withholding

Because there were no previously issued second notices in the 18 months prior to the current second notice, the persistence multiplier is equal to 1.

Scenario 2: Two Instances

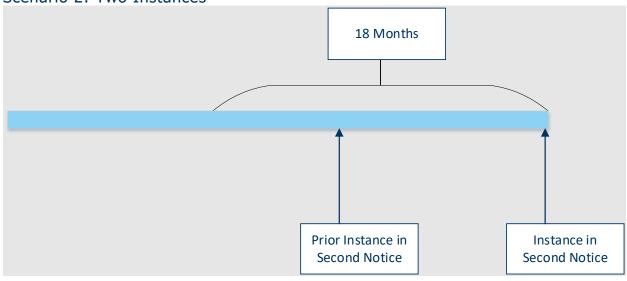


Figure 5-3: Scenario 2 with Two Instances of Physical Withholding

Because there was a second notice issued in the 18-month period prior to the current second notice, the persistence multiplier is equal to 2.

Scenario 3: One Instance



Figure 5-4: Scenario 3 with One Instance of Physical Withholding

The previously issued second notice within the 18-month period was only determined as part of the first notice. The persistence multiplier is therefore equal to 1.

5.8. Supporting Documentation for Alternative Reference Quantity Value Requests

(MR Ch. 7, s. 22.15.21, 22.15.21.1)

Market participants submitting requests that the *IESO* use an alternative reference quantity value must include documentation with their request to support any resource-specific considerations that were not accounted for in the resource's reference quantities in use during the instance of physical withholding. This supporting documentation may include, but may not be limited to, data regarding:

- ambient temperature;
- relative humidity;
- water conditions (water flow, water level etc.);
- reliability and safety operations of the facility;
- other *resource*-specific considerations that were not accounted for in the registered *energy* or *operating reserve reference quantity* formula;
- planned outages and equipment de-ratings; and
- forced outages and equipment de-ratings.

5.9. Second Notice of Physical Withholding

(MR Ch. 7, s. 22.15.24-22.15.26)

If the conduct test and impact test are failed using an *alternative reference quantity value*, then the *IESO* will send a second notice of *physical withholding* that will contain updates to the information that was provided in the first notice.

5.10. Settlement Charges

(MR Ch. 7, s. 22.15.27)

Settlement charges related to physical withholding are applied pursuant to MR Ch. 9, s. 6.3 after the IESO issued the second notice of physical withholding to the market participant.²

5.11. Reporting on Physical Withholding

The IESO publishes a report each month with the following information:

- number of second notices of physical withholding sent during a given month and year;
- the market (day-ahead market or real-time market) for which the second notice
 of physical withholding was sent;
- · posting date, month, and year; and
- version number.

- End of Section -

² Chapter 9 is subject to change based on the implementation of the IESO's Replacement of Settlement System Project

6. Ex-Post Mitigation for Intertie Economic Withholding on an Uncompetitive Intertie Zone

MR Ch. 7, s. 22.17-22.19

This section provides details on the process for assessing *intertie economic withholding* on uncompetitive *intertie zones* using the relevant conduct tests and impact tests.

6.1. Sample Intertie Economic Withholding Timeline

Figure 6-1 illustrates the activities associated with *intertie economic withholding* on uncompetitive *intertie* zones:

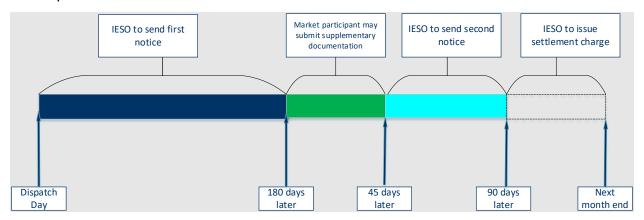


Figure 6-1: Timeline of Ex-Post Mitigation for Intertie Economic Withholding on Uncompetitive Intertie Zones

6.2. Impact Test Simulation Methodology

(MR: Ch. 7, s. 22.17.8 and s. 22.17.14)

6.2.1. Inputs for Simulated Intertie Reference Level Locational Marginal Price

The simulated intertie reference level energy locational marginal price will be determined using a combined offer/bid-intertie reference level curve for a boundary entity resource that failed the conduct test. The IESO determines the combined offer/bid-intertie reference level by replacing all price components of each offer lamination that failed the conduct test with the intertie reference level and then reordering the laminations to respect price monotonicity.

All submitted *boundary entity resource* import *offer* and export *bid* curves that failed the conduct test for the same *dispatch hour* of the same *dispatch day* for a *market participant* at an *uncompetitive intertie zone* for a given *dispatch hour* will be replaced by their combined *offer/bid-intertie reference level* curves simultaneously to determine the *simulated intertie reference level locational marginal price*. For a *market participant* that has *boundary entity resource offer* or *bid* curves at multiple *uncompetitive intertie zones* for a given *dispatch hour* that have failed the conduct test, the *offers* or *bids* on each *uncompetitive intertie zone* will be replaced by their applicable combined *offer/bid-intertie reference level* curves simultaneously to determine the *simulated intertie reference level locational marginal price*.

6.3. Determining the Intertie Economic Withholding Settlement Charge

(MR Ch. 7, s. 22.19.7-22.19.8)

1.

The *IESO* determines a mitigation amount for each hour where the impact test was failed, calculated in accordance with this section.

The *IESO* determines a mitigation amount for each hour where the impact test for energy or operating reserve were failed in the day-ahead market and the real-time market. For each relevant hour in the dispatch day, the *IESO* determines the day-ahead market and real-time market mitigation amount and uses the higher of these two values. The settlement charge issued for a dispatch day is the total of all the day-ahead market and real-time market mitigation amounts determined for each hour in the dispatch day.

Table 6-1 provides an example of how the daily mitigation amount for the *energy market* is calculated. In this example, the mitigation amount associated with that instance of *intertie economic withholding* is \$700.

| Dispatch Hour | Hourly DAM Intertie Economic Withholding Charge (Energy) | Hourly RTM Intertie Economic Withholding Charge (Energy) | Mitigation Amount Used for Settlement Charge |
|------------------|--|--|--|
| 1 | \$100 | \$0 | \$100 |
| 2 | \$100 | \$500 | \$500 |
| 3 | \$100 | \$100 | \$100 |

Table 6-1: Example of Mitigation Amount Calculation

Ì

6.3.1. Energy Intertie Economic Withholding Mitigation Amount

The *IESO* calculates the *intertie economic withholding* mitigation amount for *energy* as follows:

Energy Intertie Economic Withholding Mitigation Amount

$$= \sum_{i=1}^{H} Max(Hourly DAM Economic Withholding Charge, Hourly RTM Economic Withholding Charge)$$

Where:

• 'H' is the set of *dispatch hours* that failed the conduct test and impact test in the *dispatch day*.

The Hourly DAM Intertie Economic Withholding Charge for *energy* is calculated as follows:

Hourly DAM Economic Withholding Charge (Energy)
=
$$(MWhs Failed_h^i) \times (DAM_LMP_h^i)$$

Where:

- 'MWhs Failed' is the amount of *energy*, in MWhs, in each *dispatch hour* associated with the *offer* or *bid* that failed the conduct test and impact test for *intertie economic withholding* in the *day-ahead market;*
- 'DAM_LMP' is the resource's energy day-ahead market LMP for each hour;
- 'i' is the set of all *intertie metering points* 'i'; and
- 'h' is the *dispatch hour* that failed the conduct test and impact test in the *dispatch day*.

The Hourly RTM Intertie Economic Withholding Charge for *energy* is calculated as follows:

Hourly RTM Economic Withholding Charge (Energy)
$$= \sum_{H}^{T} (MWhs Failed^{i,t}) \times (RT_LMP^{i,t})$$

Where:

Ì

- 'MWhs Failed' is the amount of energy, in MWhs, in each five-minute interval
 associated with the offer or bid that failed the conduct test and impact test for
 intertie economic withholding in the real-time market;
- 'RT_LMP' is the resource's energy real-time market LMP for each interval;
- 'T' is the set of all the *dispatch intervals* 't' in *dispatch hour* 'H' that failed the conduct and impact test;
- 'H' is the set of *dispatch hours* that failed the conduct test and impact test in the *dispatch day*; and
- 'i' is the set of all *intertie metering points* 'i'.

6.3.2. Operating Reserve Intertie Economic Withholding Mitigation Amount

The *IESO* calculates the *intertie economic withholding* mitigation amount for *operating reserve* as follows:

Intertie Economic Withholding Mitigation Amount (Operating Reserve)

$$= \sum_{i=1}^{H} Max(Hourly DAM Economic Withholding Charge, Hourly RTM Economic Withholding Charge)$$

Where 'H' is the set of *dispatch hours* that failed the conduct test and impact test in the *dispatch day*.

The Hourly DAM Intertie Economic Withholding Charge for *operating reserve* is calculated as follows:

Hourly DAM Withholding Charge (Operating Reserve)
=
$$(MWs Failed_{r,h}^{i}) \times (DAM_PROR_{r,h}^{i})$$

Where:

- 'MWs Failed' is the amount of *operating reserve*, in MW, in each *dispatch hour* associated with the *offer* that failed the conduct test and impact test for *intertie economic withholding* in the *day-ahead market*;
- 'DAM_PROR' is the *resource*'s *operating reserve day-ahead market LMP* for each hour;
- 'i' is the set of all intertie metering points 'i';

Ì

- 'r' is the class 'r' of operating reserve; and
- 'h' is the *dispatch hour* that failed the conduct test and impact test in the *dispatch day*.

The Hourly RTM Intertie Economic Withholding Charge for *operating reserve* is calculated as follows:

Hourly RTM Economic Withholding Charge (Operating Reserve)

$$=\sum_{H,R}^{T} (MWs Failed_r^{i,t}) \times (RT_LMP_r^{i,t})$$

Where:

- 'MWs Failed' is the amount of operating reserve, in MW, in each five-minute interval associated with the offer that failed the conduct test and impact test for intertie economic withholding in the real-time market;
- 'RT_LMP' is the *resource's operating reserve real-time market LMP* for each interval; and
- 'T' is the set of all the *dispatch intervals* 't' in *dispatch hour* 'H' that failed the conduct and impact test.
- 'H' is [the set of *dispatch hours* that failed the conduct test and impact test in the dispatch *day*];
- 'R' is the set of all classes 'r' of operating reserve; and
- 'i' is the set of all *intertie metering points* 'i'.

6.3.3. Make-Whole Payment Intertie Economic Withholding Mitigation Amount

(MR Ch. 7, s. 22.18)

If a *boundary entity resource* is tested for make-whole payment impact and fails the impact test, then make-whole payments for the *day-ahead market* or *real-time market* for that *boundary entity resource* will be adjusted. These adjustments are equal to the difference between the actual make-whole payment and the *intertie reference level* make-whole payment.

The following *settlement amounts* are subject to make-whole payment adjustment as part of the *intertie economic withholding* assessment:

- DAM_MWP as applicable to boundary entity resources only;
- RT MWP as applicable to boundary entity resources only; and
- RT_IOG.

The following table illustrates how the *settlement* charge adjustment for make-whole payments is calculated:

Table 6-2: Example of Make-Whole Payment Settlement Charge Calculation

| Dispatch Hour | Actual DAM- MWP | Intertie Reference Level DAM- MWP | Actual RT-MWP | Intertie Reference Level RT-MWP | Final Make- Whole Payment Mitigation Amount |
|------------------|-----------------------|--|------------------|---------------------------------------|--|
| 1 | \$200 | \$100 | \$100.00 | \$50 | \$150.00 |

Based on the above table, the *IESO* would apply a *settlement* charge totalling \$150.00 for that *instance of intertie economic withholding*.

6.4. Supporting Documentation for Requests for Alternative Intertie Reference Level Value

(MR Ch. 7, s. 22.19.2)

The *IESO* evaluates the supporting documentation provided to determine whether it is consistent with the *alternative intertie reference level value* requested.

Alternative intertie reference level values are based on short-run marginal costs for importers and short-run marginal benefits for exporters.

With respect to importers, the *short-run marginal cost* is the cost of the power purchased or produced to serve Ontario taking into account the transaction costs. With respect to exporters, the *short-run marginal benefit* is the price the exporter received or would have received on the sale of the power purchased from Ontario, taking into account the transaction costs. The *IESO* only considers actual after-the-fact costs.

The *IESO* will not consider fixed costs, sunk costs or operational expenses that are not directly incurred to undertake any specific transaction nor benefits that are not a direct result of undertaking any specific transaction.

If the *IESO* determines an *alternative intertie reference level value*, the *IESO* shall perform the conduct test and impact test using the *alternative intertie reference level value*. If the conduct test and impact test still fail using the *alternative intertie reference level value*, the *IESO* will issue a second notice of *intertie economic withholding*. If the conduct and impact tests do not fail when using the *alternative intertie reference level value*, the assessment concludes and no mitigation is applied.

6.5. Applying Settlement Charge

(MR Ch. 7, s. 22.19.7)

The *settlement* charge relating to the *instance of intertie economic withholding* detailed in the second notice shall be applied no later than the next month-end after the date on which the *IESO* issued the second notice to the *market participant*.³

6.6. Publication of Summary Data on Intertie Economic Withholding

The IESO publishes a report each month with the following information:

- number of second notices of intertie economic withholding sent during a given month and year;
- the market (*day-ahead market* or *real-time market*) for which the second notice of *intertie economic withholding* was sent;
- posting date, month, and year; and
- · version number.

- End of Section -

³ For more information, refer to MM—5: Settlements Part 5.5: Physical Markets Settlement Statements, Appendix C.

List of Acronyms

| Acronym | Term |
|---------|---------------------------|
| DCA | Dynamic constrained area |
| GOG | Generator Offer Guarantee |
| GSF | Generation shift factor |
| LMP | Locational marginal price |
| MR | Market rule |
| NCA | Narrow constrained area |
| NQS | Non-quick start |
| OSL | Operating security limit |
| QS | Quick-start |
| SF | Sensitivity factor |
| | |

- End of Section -

References

| Document ID & Link | Document Title |
|-----------------------|---|
| MDP RUL 0002 | Market Rules |
| IMP GDE 0088 | Market Manual 1.3: Identity Management Operations Guide |
| MDP_PRO_0033 | Market Manual 5.5: Physical Markets Settlement Statements |
| | |
| | |

- - End of Document -